## **SWITCHMODE** TM Power Rectifiers

... using the Schottky Barrier principle with a platinum barrier metal. These state—of—the—art devices have the following features:

- Guard-Ring for Stress Protection
- Low Forward Voltage
- 150°C Operating Junction Temperature
- Guaranteed Reverse Avalanche
- Epoxy Meets UL94, VO at 1/8"
- Low Power Loss/High Efficiency
- High Surge Capacity
- Low Stored Charge Majority Carrier Conduction

## **Mechanical Characteristics:**

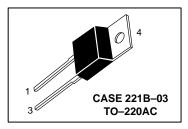
- · Case: Epoxy, Molded
- Weight: 1.9 grams (approximately)
- Finish: All External Surfaces Corrosion Resistant and Terminal Leads are Readily Solderable
- Lead Temperature for Soldering Purposes: 260°C Max. for 10 Seconds
- Shipped 50 units per plastic tube
- Marking: B1060, B1070, B1080, B1090, B10100



# MBR1060 MBR1070 MBR1080 MBR1090 MBR10100

MBR1060 and MBR10100 are Motorola Preferred Devices

SCHOTTKY BARRIER RECTIFIERS 10 AMPERES 60 to 100 VOLTS



## **MAXIMUM RATINGS**

Rating	Symbol	MBR					Unit
		1060	1070	1080	1090	10100	
Peak Repetitive Reverse Voltage Working Peak Reverse Voltage DC Blocking Voltage	VRRM VRWM VR	60	70	80	90	100	Volts
Average Rectified Forward Current (Rated V <sub>R</sub> ) T <sub>C</sub> = 133°C	I <sub>F(AV)</sub>	10				Amps	
Peak Repetitive Forward Current (Rated V <sub>R</sub> , Square Wave, 20 kHz) T <sub>C</sub> = 133°C	IFRM	20				Amps	
Nonrepetitive Peak Surge Current (Surge applied at rated load conditions halfwave, single phase, 60 Hz)	IFSM	150				Amps	
Peak Repetitive Reverse Surge Current (2.0 μs, 1.0 kHz)	I <sub>RRM</sub>	0.5				Amp	
Operating Junction Temperature	TJ	- 65 to +150				°C	
Storage Temperature	T <sub>stg</sub>	– 65 to +175				°C	
Voltage Rate of Change (Rated V <sub>R</sub> )	dv/dt	10,000				V/μs	

#### THERMAL CHARACTERISTICS

Maximum Thermal Resistance — Junction to Case	$R_{ heta}$ JC	2.0	°C/W
<ul> <li>— Junction to Ambient</li> </ul>	$R_{\theta JA}$	60	

### **ELECTRICAL CHARACTERISTICS**

Maximum Instantaneous Forward Voltage (1)  (iF = 10 Amps, T <sub>C</sub> = 125°C)  (iF = 10 Amps, T <sub>C</sub> = 25°C)  (iF = 20 Amps, T <sub>C</sub> = 125°C)	٧F	0.7 0.8 0.85	Volts
(i <sub>F</sub> = 20 Amps, T <sub>C</sub> = 25°C)  Maximum Instantaneous Reverse Current (1) (Rated dc Voltage, T <sub>C</sub> = 125°C) (Rated dc Voltage, T <sub>C</sub> = 25°C)	İR	0.95 6.0 0.10	mA

<sup>(1)</sup> Pulse Test: Pulse Width = 300 μs, Duty Cycle ≤ 2.0%.

SWITCHMODE is a trademark of Motorola, Inc.

Preferred devices are Motorola recommended choices for future use and best overall value.

## Rev 2



#### MBR1060 MBR1070 MBR1080 MBR1090 MBR10100

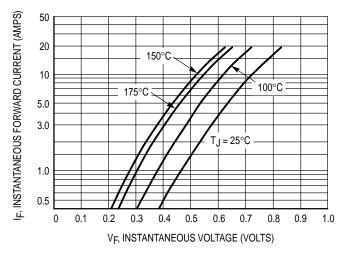
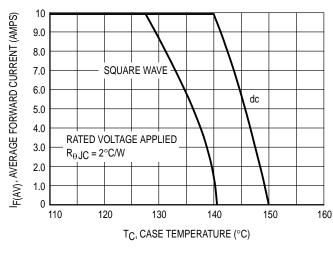


Figure 1. Typical Forward Voltage

Figure 2. Typical Reverse Current



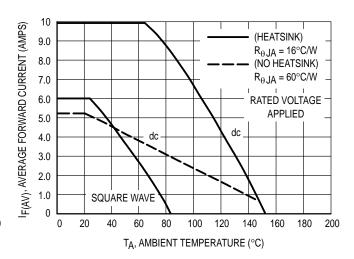


Figure 3. Current Derating, Case

Figure 4. Current Derating, Ambient

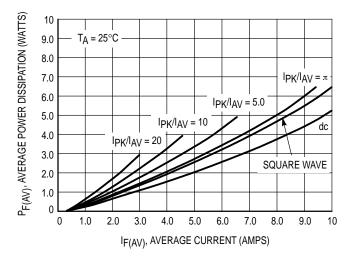
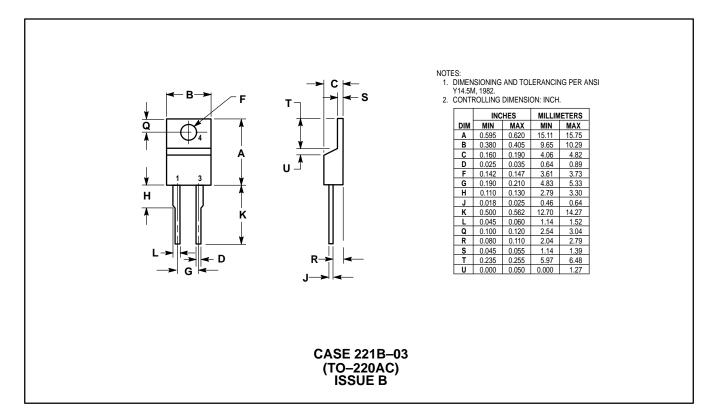


Figure 5. Forward Power Dissipation

2 Rectifier Device Data

#### MBR1060 MBR1070 MBR1080 MBR1090 MBR10100

## **PACKAGE DIMENSIONS**



Rectifier Device Data 3

Motorola reserves the right to make changes without further notice to any products herein. Motorola makes no warranty, representation or guarantee regarding the suitability of its products for any particular purpose, nor does Motorola assume any liability arising out of the application or use of any product or circuit, and specifically disclaims any and all liability, including without limitation consequential or incidental damages. "Typical" parameters which may be provided in Motorola data sheets and/or specifications can and do vary in different applications and actual performance may vary over time. All operating parameters, including "Typicals" must be validated for each customer application by customer's technical experts. Motorola does not convey any license under its patent rights nor the rights of others. Motorola products are not designed, intended, or authorized for use as components in systems intended for surgical implant into the body, or other applications intended to support or sustain life, or for any other application in which the failure of the Motorola product could create a situation where personal injury or death may occur. Should Buyer purchase or use Motorola products for any such unintended or unauthorized application, Buyer shall indemnify and hold Motorola and its officers, employees, subsidiaries, affiliates, and distributors harmless against all claims, costs, damages, and expenses, and reasonable attorney fees arising out of, directly or indirectly, any claim of personal injury or death associated with such unintended or unauthorized use, even if such claim alleges that Motorola was negligent regarding the design or manufacture of the part. Motorola and are registered trademarks of Motorola, Inc. Motorola, Inc. is an Equal Opportunity/Affirmative Action Employer.

Mfax is a trademark of Motorola, Inc.

#### How to reach us:

**USA/EUROPE/Locations Not Listed**: Motorola Literature Distribution; P.O. Box 5405, Denver, Colorado 80217. 1–303–675–2140 or 1–800–441–2447 Nishi–Gotanda, Shinagawa–ku, Tokyo 141, Japan. 81–3–5487–8488

Customer Focus Center: 1-800-521-6274

Mfax™: RMFAX0@email.sps.mot.com - TOUCHTONE 1-602-244-6609 ASIA/PACIFIC: Motorola Semiconductors H.K. Ltd.; 8B Tai Ping Industrial Park, Motorola Fax Back System - US & Canada ONLY 1-800-774-1848 51 Ting Kok Road, Tai Po, N.T., Hong Kong. 852-26629298

- http://sps.motorola.com/mfax/

